Russia Analyst Site Visit

Moscow, May 29th 2013



Program

Time (Moscow)	Event
11.00 - 11.05	Welcome
11.05 - 11.25	Trends in Russian market and VimpelCom Value Agenda
11.25 - 11.45	Driving Operational Excellence and improving network quality in Russia
11.45 - 12.00	Coffee break
12.00 - 12.20	Creating Value in Russia
12.20 - 12.50	Increasing Efficiencies in Russia
12.50 - 14.00	Q&A with all management
14.00 - 15.00	Lunch
15.00 - 17.00	Transportation and visit to "Know How" monobrand store
17.00	Drinks and dinner



Disclaimer

This presentation contains "forward-looking statements", as the phrase is defined in Section 27A of the Securities Act of 1933 and Section 21E of the Securities Exchange Act of 1934. These statements relate to the timing and impact of the company's initiatives and objectives described in the presentation, including in relation to 3G roll out and LTE development, as well as anticipated developments in the market in Russia and the Company's anticipated performance. The forward-looking statements included in this presentation are based on management's best assessment of the Company's strategic and financial position and of future market conditions and trends. These discussions involve risks and uncertainties. The actual outcome may differ materially from these statements as a result of continued volatility in the economies in our markets, unforeseen developments from competition, governmental regulation of the telecommunications industries, general political uncertainties in our markets and/or litigation with third parties. There can be no assurance that such risks and uncertainties will not have a material adverse effect on the Company. Certain factors that could cause actual results to differ materially from those discussed in any forward-looking statements include the risk factors described in the Company's Annual Report on Form 20-F for the year ended December 31, 2012 filed with the U.S. Securities and Exchange Commission (the "SEC") and other public filings made by the Company with the SEC, which risk factors are incorporated herein by reference. The Company disclaims any obligation to update developments of these risk factors or to announce publicly any revision to any of the forward-looking statements contained in this release, or to make corrections to reflect future events or developments.

< 3 >



Welcome

Trends in Russian market and VimpelCom Value Agenda

Moscow, May 29th 2013

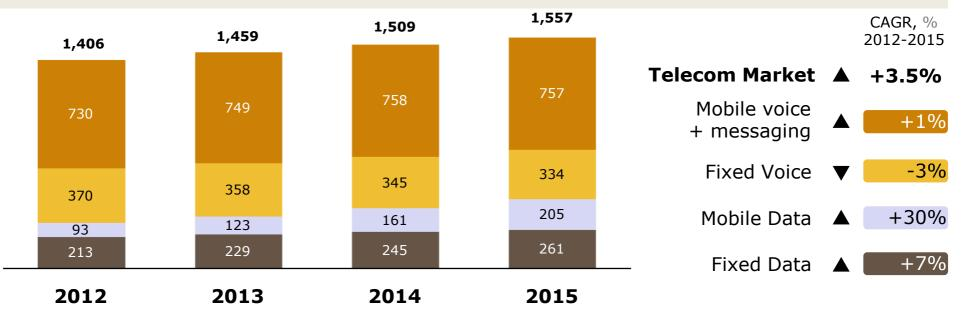
Anton Kudryashov Group Executive Vice President and Head of Business Unit Russia



Mobile data to grow in Russia with 30% CAGR

Russian Telecoms Market Dynamics*

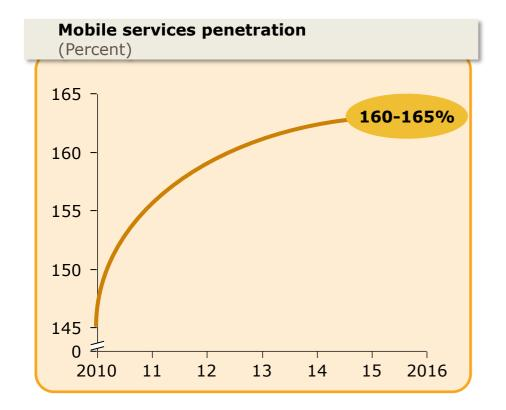
(Revenues in RUB billion)

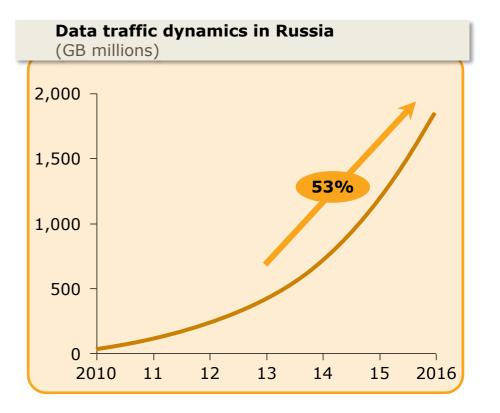


Telecom market expected to grow 3.5% CAGR 2012 - 2015, mainly driven by Mobile Data



Russian telecom is mature and fueled by mobile data







Competitive Situation and Market Trends

Mobile*

- ~90 % pre-paid market
- 165% penetration
- 3 major players (Megafon, MTS and VimpelCom) with comparable market shares
- ARPU around USD 10

Fixed*

- Rostelecom is still dominant incumbent (with ~42 % subs market share incl. daughter companies)
- Voice traffic declining due to fixed-to-mobile substitution
- Residential broadband penetration ${\sim}42\%$ and still growing by ${\sim}1.3{-}1.6\%$ per quarter



< 7 >

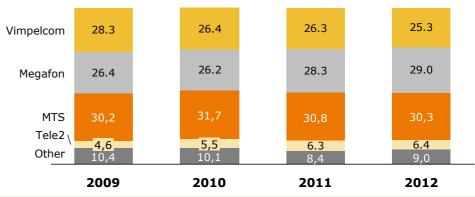
* Source: Informa

GDP Trend**

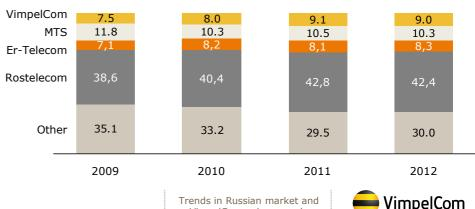
** Source: RosStat, Ministry of Economic Development of Russia, Deputy minister of Economic Development of Russia

Mobile market share*

(on Revenues), %

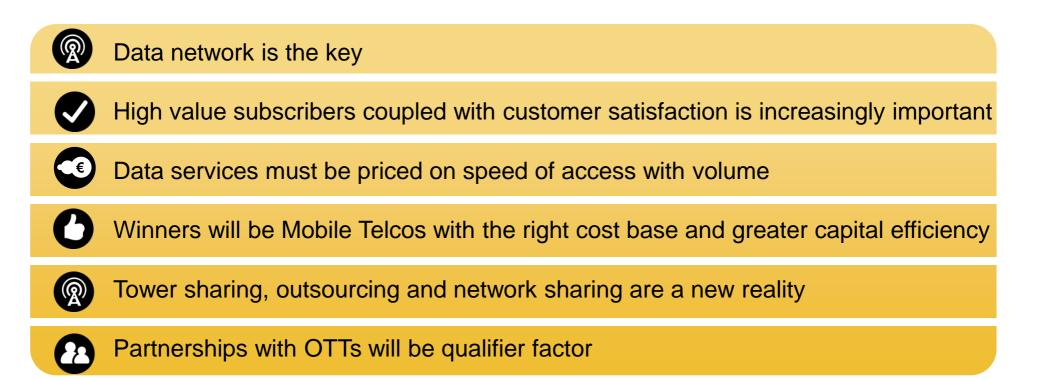


Fixed broadband market share* (on subs), %



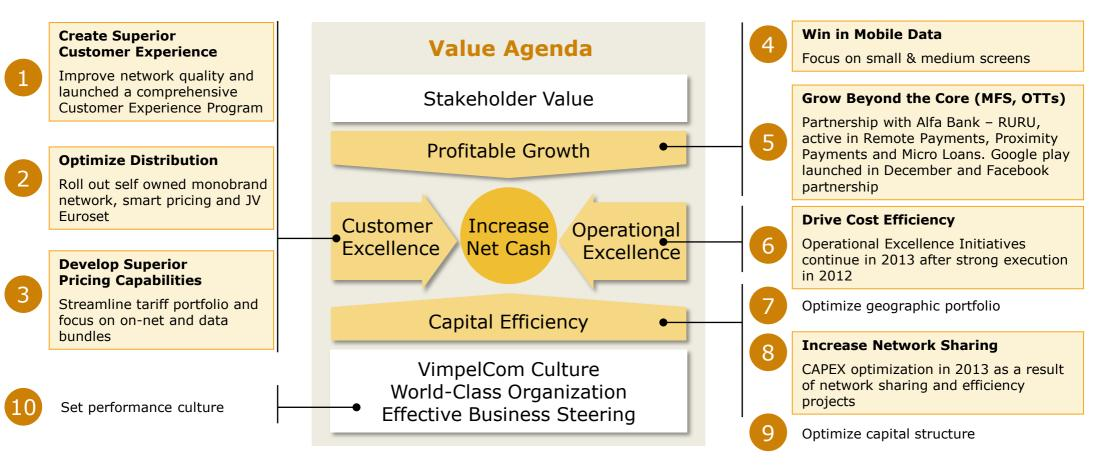
VimpelCom value agenda

Mobile Access is the Core Product but New Mindset is Needed





10 Strategic Initiatives Pursued to Achieve Russian Objectives





Driving Operational Excellence and improving network quality in Russia

VimpelCom Analyst Site Visit Moscow

Moscow, May 29th 2013

Kjersti Wiklund Chief Operating Officer Business Unit Russia

Content

Operational Excellence projects and Capital Efficiency

Network quality catch up

<11>



Key objective of the Operational Excellence program is driving growth with maximal cost efficiency

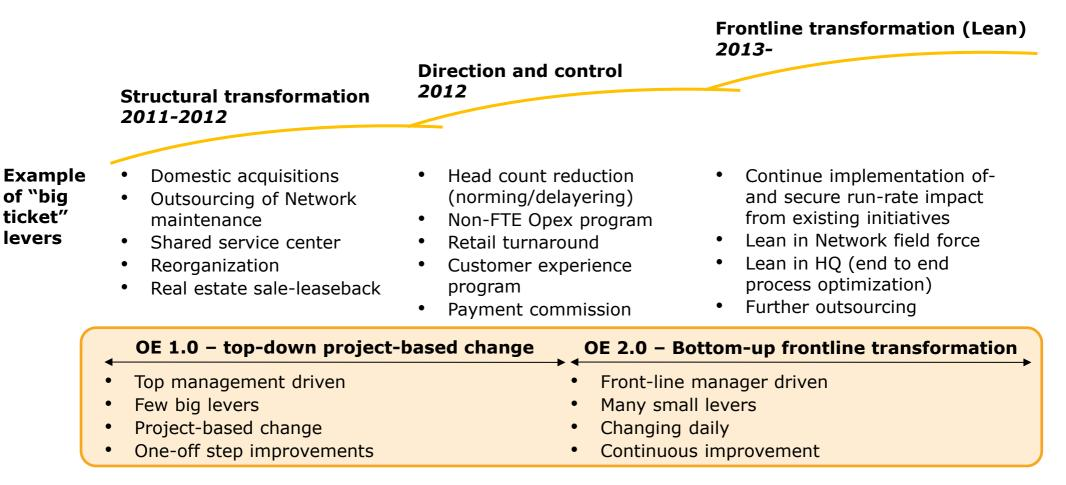
Objectives of the Operational Excellence program

- Driving growth with maximal cost efficiency
- Consistent generation of improvement initiatives across functions
- Management of comprehensive portfolio of small and "big ticket" initiatives
- Building strong program governance to ensure rigorous execution





Approach: 3 waves of operational improvement journey





Strong execution of Operational Excellence program supports delivery of competitive customer experience

Focus on Capex efficiency enables catching up to completion with lower Capex/revenue levels

- Capex efficiency continuously improved from an end-to-end perspective and optimized within Operational Excellence, by levers such as
 - Data traffic management (DPI)
 - TRX utilization (balancing of network workload)
 - Network sharing
 - Warehouse cleanup
 - Procurement optimization
- **Customer oriented investments** for priority regions/ clusters are targeted to immediate return on investment and quality impact
- Later roll out ensures taking advantage of price erosion and capacity increase for same investment

Already resulting in visible customer experience impact

- On par with the leader or number two in TRIM index¹
- Drive tests show Vimpelcom
 best in voice² with significantly
 less base stations than
 competition, and amongst top
 2 for data in priority regions

Speech quality according to independent drive tests in 2102



Regular external customer satisfaction research; data from survey performed 2H 2012; Referring to all touch points with clients, overall satisfaction, and network data and voice satisfaction of ~7000 users from each of Big 3 operators
 Accessibility (Call setup success rate) and retainability (Drop call rate),

Key reasons for success

- Setting common shared targets
- Rigorously exploiting all improvement levers •
- Strong PMO with value tracking processes and tools •
- Lead through the line and build capabilities ۲

Driving Operational Excellence and

Content

Operational Excellence projects and Capital Efficiency

Network quality catch up

<16>



Increased investments to significantly improve network quality

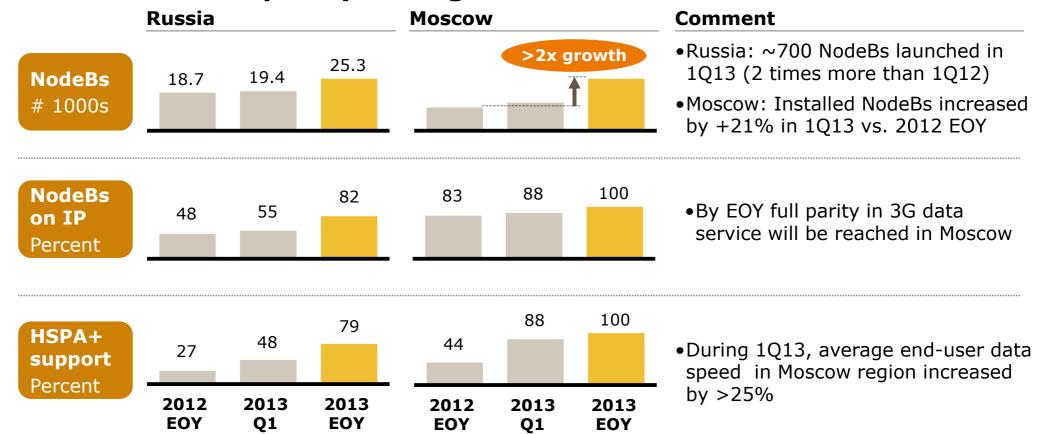
Objectives of network quality improvement program

- Targeted investments in network quality
 - Increased investments (CAPEX/revenue of 22%) supported by CAPEX efficiency initiatives target to improve network quality across Russia
 - Priority investments in 9 strategic regions (60% of revenue and EBITDA) and high priority clusters (94% of revenue and EBITDA)
 - Special focus on quality in Moscow



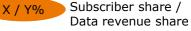
Momentum in 2013 3G roll out will ensure significant increase in NW quality throughout Russia







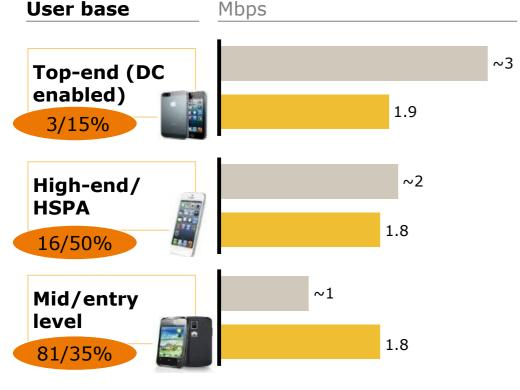
Data speed in Moscow is sufficient for majority of users, and will be for all target users by EOY 2013



Required d-link speed¹

Vimpelcom d-link speed²





- VimpelCom has satisfactory service levels for Entryand Mid-level mobile users
- Satisfactory service levels for majority of services for High-end mobile users
- Top-end smartphone users (supporting dual carrier) are not able to use their devices seamlessly for streaming services
- By the end of 2013, the Top-end customers will see significant improvement as
 - HSPA+ will be supported throughout the full network
 - Dual carrier will be supported by 50% of NodeB in Moscow and 30% NodeB Moscow Oblast

1 All services split into 3 classes according to ETSI TS 102 250-2 and 3GPP TS 23.107 with recommended required data rates per class of service which provide normal user experience 2 Basaed on drive test results



Quality optimization in Moscow is performed on a cluster-bycluster basis with significant involvement of equipment vendors

Measures to significantly increase network quality in Moscow

- Optimization/tuning within RAN, Core, and Transport network
- Aggressive additional roll out of 2G and 3G with 2nd carried, including swap of obsolete equipment to most modern one
- 100% IPzation
- UMTS900 in oblast
- Quality monitoring and assurance

Project approach

- Optimization is performed cluster-bycluster basis
- Equipment vendors are heavily involved in optimization activities
- Lean project is an "enabler" which changes processes, performance management model, and mindsets of all personnel in Moscow Technical Department



Commercial LTE service launched in Moscow

LTE roll out in Moscow

- Commercial LTE service launched in Moscow this Monday
- The first segment of the LTE network covers the territory within the Garden Ring
- Will increase #of LTE stations in Moscow 15 times by the end of 2013 to cover the whole city
- Existing Transport and Core networks are used to ensure smooth interoperability with 2G/3G network, with functional and capacity upgrades to support LTE

Other LTE license obligations fulfillment

- 6 subjects of RF to be launched in 2013
 - Adygea Republic
 - Altay Republic
 - Astrakhan region
 - Ingushetia Republic
 - Kaliningrad region
 - Kalmykia Republic
- Suppliers chosen, equipment ordered, construction started
- Significant economies reached as a result of LTE tender to further support Capex efficiency program

Driving Operational Excellence and

improving network quality in Russia

Next steps

Continue strong execution of renewed portfolio of Operational Excellence initiatives

Implement targeted network quality improvement goals in 2013

Commercial launch of LTE services in Moscow, and 6 other regions





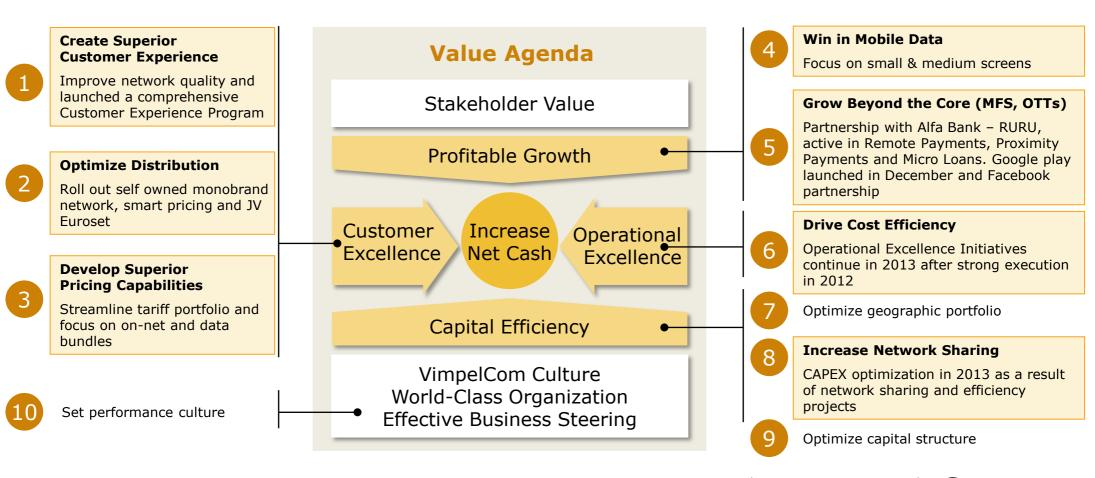
Creating Value in Russia

Moscow, May 29th 2013

Stanislav Oleynik Chief Strategy Officer Business Unit Russia



10 Strategic Initiatives Pursued to Achieve Russian Objectives





1 Become the best in customer experience in 2015-2016

	2013-2014	2015-2016
Aspirations	Fixing the basics	Superior customer experience
Product aspirations	Closing the gap in 3G network	Parity in LTE, testing new solutions in adjacencies
Customer Experience aspirations	Best CE for high-ARPU subs	Best CE for High and Medium value subs
Performance aspirations	Reverting the trend in RMS, start gaining RMS	Profitable growth in revenue market share



1 Holistic approach to improve customer experience

		Target segment		
Stream	Initiative	High value	Low value	
Offering projects	 Postpaid launch with low barriers to join Targeted marketing for customers with high probability to churn Loyalty program to increase SIM stickiness 	\checkmark	√ × √	
Technical and IT projects	 Close the gap in 3G network Tool for targeted network improvements (SQM) Tool for CE oriented network investments (SQM) 	\checkmark	√ × ×	
Customer Service projects	 Roll out of own monobrand stores Work with new customers "Welcome to Beeline Guide" Reduce internal churn through smooth SIM replacement procedures Self-service in stores (tablets, terminals) 	\checkmark	\checkmark	
WEB & Self- Service	 New web-site New self-care New mobile application 	\checkmark	√ √ ×	
Other - NPS	 Closed feedback loop in Get Help Closed feedback loop in Use Closed feedback loop in Join 	✓ ✓ ✓	× × ×	



Continued strong Beeline brand remains at heart of our customer experience



Beeline values: ✓ Optimism ✓ Friendliness ✓ Simplicity ✓ Trend-setting

Beeline brand is #1 in top of mind awareness



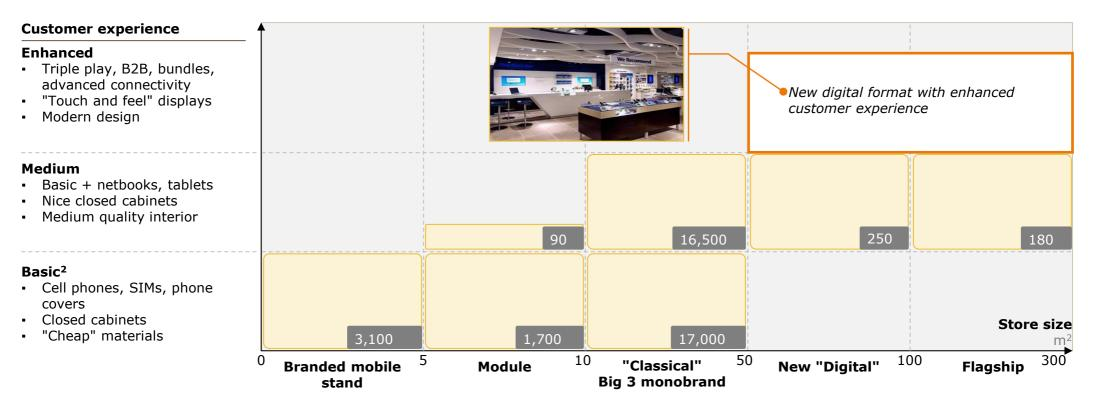
2 Develop online channel to optimize distribution

Online Other

		Online channels			Strategic aspiration Percent	
Focus areas	Strategic approach	web	арр	USSD	2012	2015
Sales of SIMs	 Sell special tariffs that can't be bought offline Package with social network services / co-brand 	÷			0%	10% 90%
Sales of Devices	 Pilot "Buy online – collect in store" format Develop superior online store 	•			0% 100%	20% 80%
Retention	 Hassle-free website with personal account Apps for key operating systems 	+	•	+	<mark>26%</mark> 74%	50% 50%
Upsell with VAS	 User-friendly "tap & buy" apps Special promotions 	÷	•	+	0% 100%	25% 75%
Cash Collection	 Push online top-ups Promote link with credit/debit cards 	÷	•	+	96%	25% 75%
		<28>			Creating Value in Russia	😑 VimpelCom

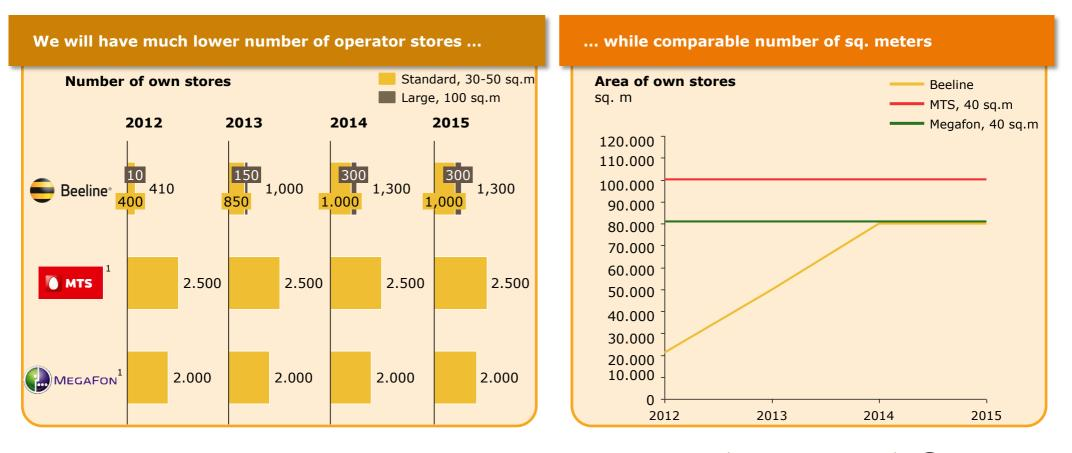
New mid-sized "digital" format with enhanced customer experience

Existing telco players positioning





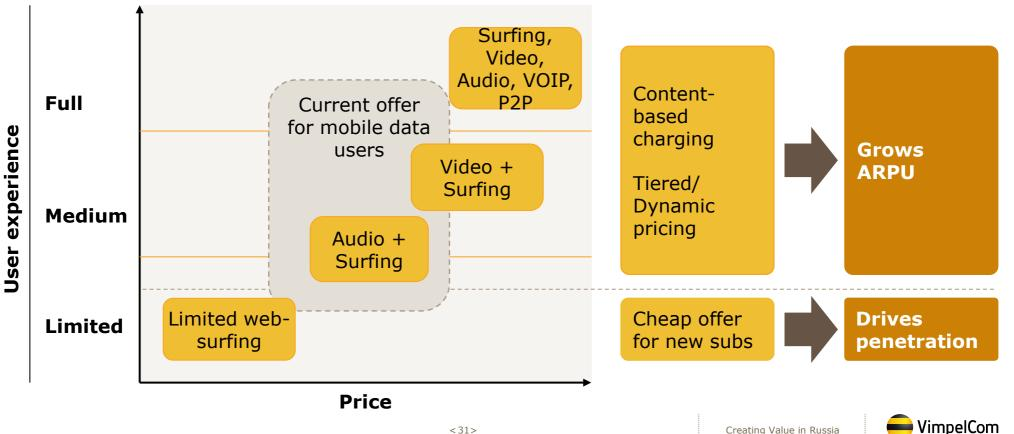
Pridging the gap in own monobrand stores in a smart way



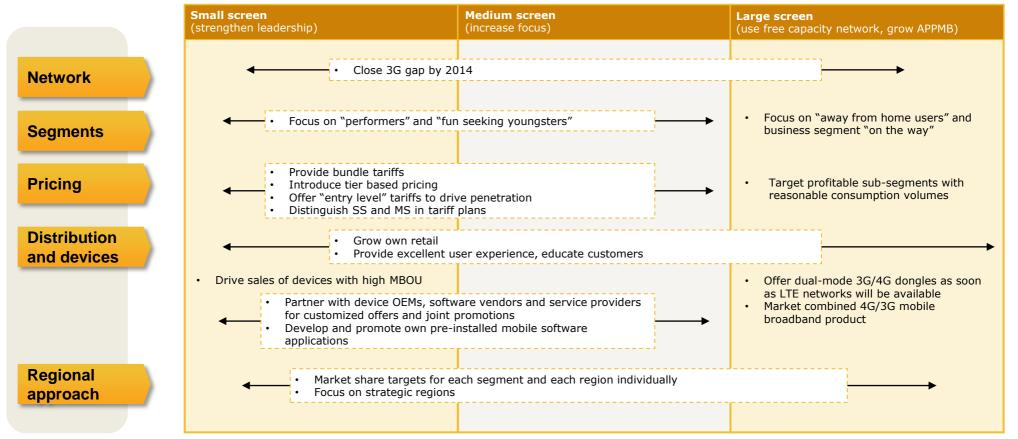


Output the second se data pricing

Current offer New offers



Small screen and medium screen are strategic mobile data segments



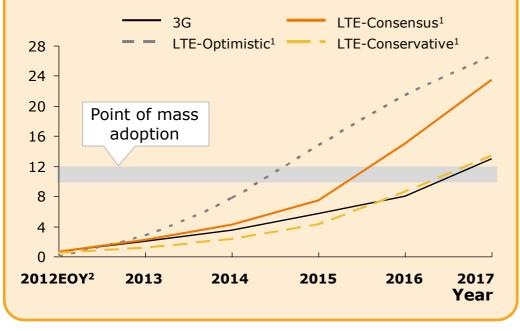


Selective LTE rollout to optimize investments while meeting customer demand

LTE device penetration is expected to reach a point of mass adoption (8-10%) by 2016

Device penetration journey in Russia

Percent of all devices



Vimpelcom's approach to LTE

LTE coverage will be provided where and when it is needed on the comfort level for our target segments:

- Build LTE in Moscow to be at par with competition
- Establish LTE presence in every big city
- Expand coverage in a smart way targeting relevant locations
- Market combined LTE and 3G (DC-HSPA+) mobile broadband

🛑 VimpelCom

Creating Value in Russia

- Become the best operator in customer experience
- Improving distribution channel
- Grow ARPU by smart data pricing
- Focus in mobile data on small and medium screen
- Selective roll out of LTE

Creating Value in Russia

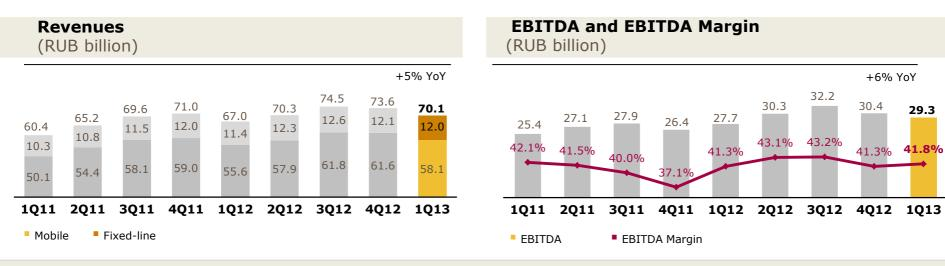
Increasing Efficiencies in Russia

Moscow, May 29th 2013

Dmitriy Afinogenov Chief Financial Officer Business Unit Russia



Continued positive operational development



Highlights:

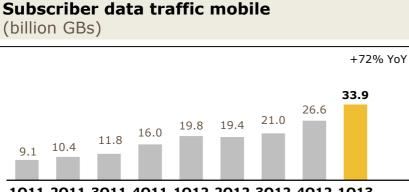
- Mobile data revenue CAGR of 36% from 1Q11
- EBITDA margin turnaround from 2Q12
- More than double the gross savings target of the Operational Excellence program in 2012; continue to execute on the Operational Excellence program in 2013
- CAPEX/Revenues will increase substantially in 2013 to ~22% from 18% in 2012

* CAPEX excluding licenses



VimpelCom

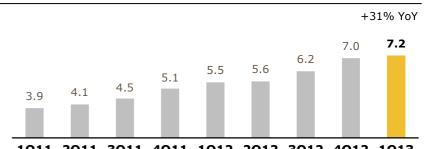
Strong data growth in Russia



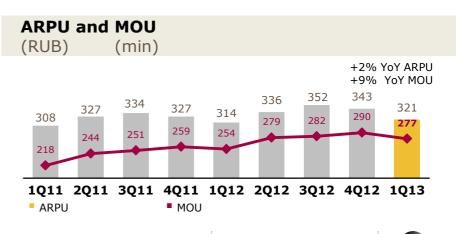
1Q11 2Q11 3Q11 4Q11 1Q12 2Q12 3Q12 4Q12 1Q13



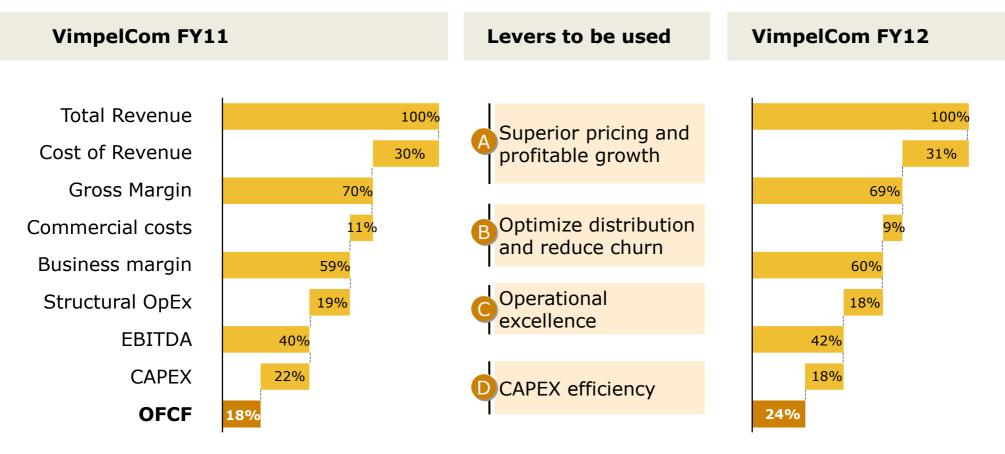




1Q11 2Q11 3Q11 4Q11 1Q12 2Q12 3Q12 4Q12 1Q13



Granular P&L Focus. Optimized distribution costs and structural opex ensure improvement in marginality in 2012 by 2pp



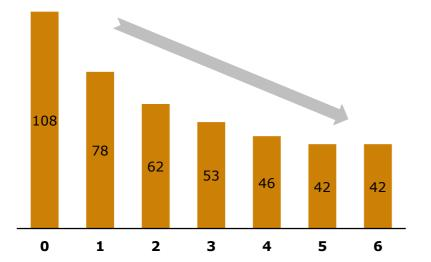


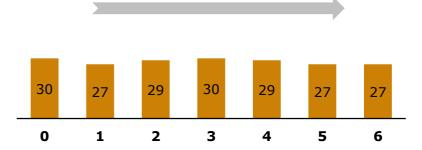
Effect of the revenue sharing model on the cost of distribution

Cumulative cost of distribution as a percentage of revenue (%)

SIM sold in January 2011

SIM sold in January 2013



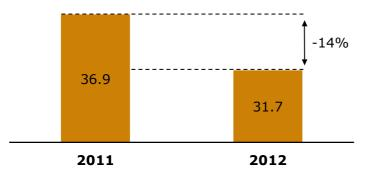




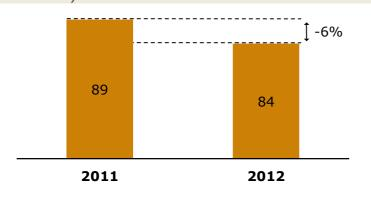
Increased profitability in B2C sales through implementation of revenue sharing model and optimizing sales mix

SIM Sales

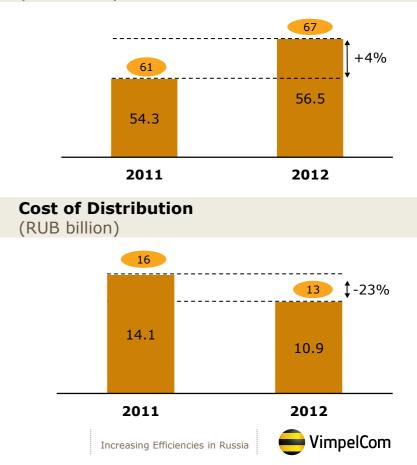
(SIM million)



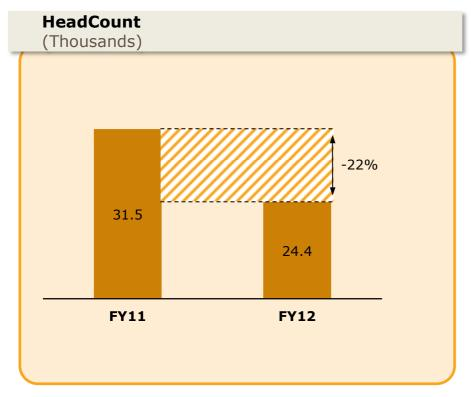
Revenue from SIM Sold (RUB billion)

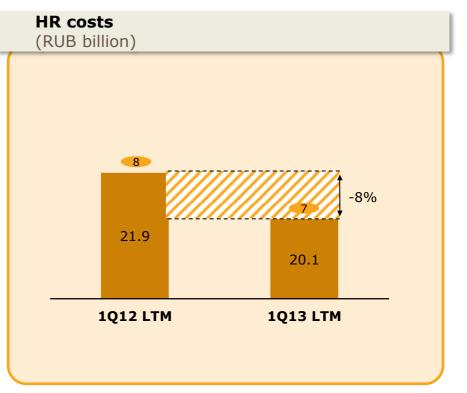


Service Margin from SIM sold (RUB billion)



Headcount optimization improves efficiency of organization and reduces HR costs by 8% y-o-y





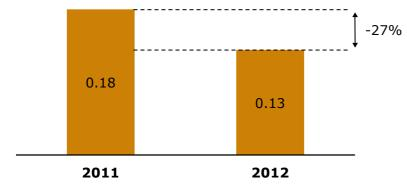
% to Revenue



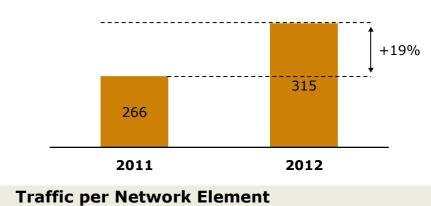
Productivity and cost efficiency in network operations

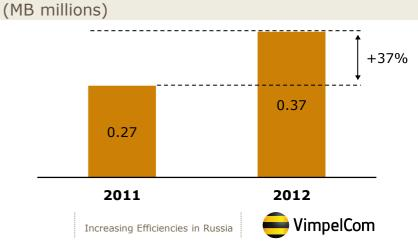






of Network Elements (2G and 3G, thousands)





Increasing efficiencies in Russia

- Granular P&L focus with improved cash flows
- Continued Positive Operational Development
- Strong data growth in Russia
- Increased profitability of new sales
- Headcount optimization improve efficiency
- Productivity and cost efficiency in network operations



